SURVEY OF MARKET PARTICIPANTS

DATA GOVERNANCE AND STATISTICS DEPARTMENT SURVEYS AND INDICES DIVISION

RKEZ BANKASI

BANKAS

MAY 2024



1

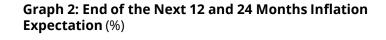
Survey of Market Participants

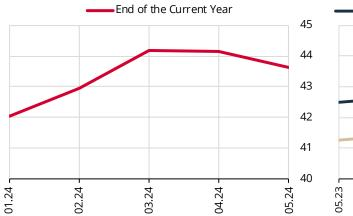
Table 1: Participants

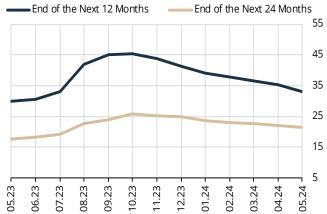
| Participants | Responses | | |
|---------------------------|-----------|--|--|
| Financial Sector | 51 | | |
| Banks | 28 | | |
| Non-Bank Financial Sector | 23 | | |
| RealSector | 16 | | |
| Total | 67 | | |

Annual Inflation Expectations

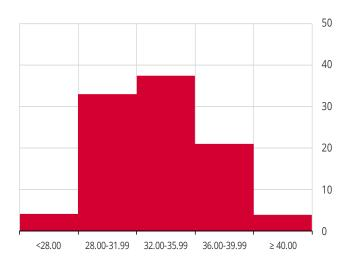
Graph 1: End of the Current Year Inflation Expectation (%)







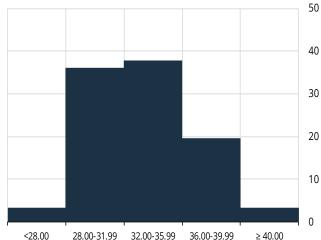
Distributions of 12 and 24 Month Ahead Inflation Expectations



12-Month Ahead Inflation Expectations

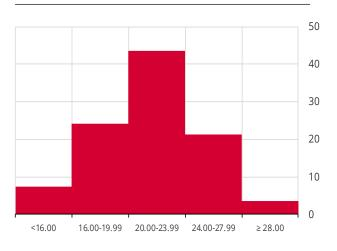
Graph 3: Probability Distribution of 12-Month Ahead CPI Inflation Expectations (%)



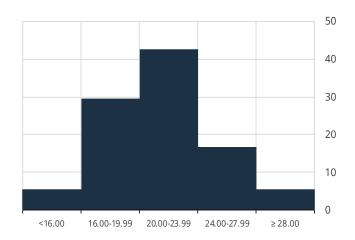


24-Month Ahead Inflation Expectations

Graph 5: Probability Distribution of 24-Month Ahead CPI Inflation Expectations (%)



Graph 6: Distribution of Point Estimates for 24-Month Ahead CPI Inflation (%)

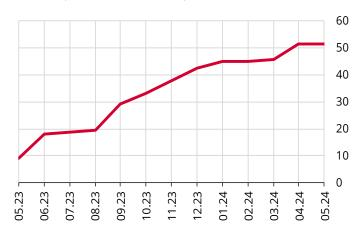


(*) Detailed information related to the probability estimation and point estimation can be found on the CBRT's website under the headings "Statistics / Tendency Surveys / Survey of Market Participants / Metadata".

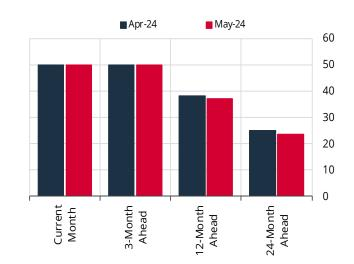
Interest Rate Expectations

Graph 7: BIST Repo and Reverse Repo Overnight Interest Rate (%)

BIST Repo and Reverse Repo Overnight Interest Rate (End of the Current Month)

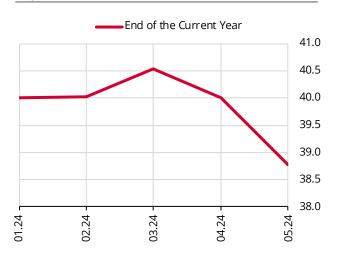


Graph 8: One-week CBRT Repo Aution Interest Rate (%)

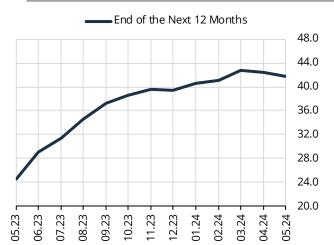


Exchange Rate Expectations

Graph 9: End of the Current Year US Dollar Rate Expectation (\$/TL)



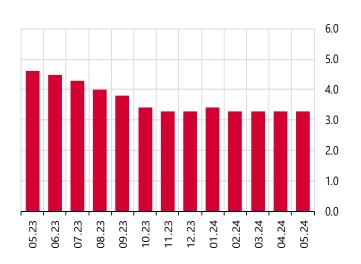
Graph 10: End of the Next 12 Months US Dollar Rate Expectation (\$/TL)



3

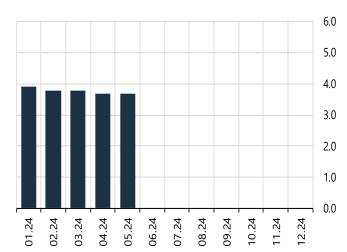
4

GDP Growth Rate Expectations



Graph 11: GDP Growth Rate Expectation for 2024 (%)





The Survey of Market Participants is conducted on a monthly basis with a panel of **72** participants consisting of **54** experts from the financial sector and **18** experts from the real sector.

Expectations denote the **modified mean** for each variable.

The methodology and results are available at the web site <u>http://www.tcmb.gov.tr</u> under the menu "Statistics/ Tendency Surveys/ Survey of Market Participants". Historical results are also released under the menu "Statistics/ Statistical Data (EVDS)/ Survey of Market Participants".

The survey results are compiled from the responses of the participants and do not reflect the views or predictions of the Central Bank of the Republic of Türkiye.

5

Survey of Market Participants Aggregated Results (*)

| | Мо | Monthly Inflation | | | Annual Inflation | | | | |
|---|----------------------------------|----------------------|----------------------------|---|---------------------------------------|--|---------------------------------------|-------------------------------------|--|
| What is your expectation of the CPI? (%) | Current Month | Next Month | 2nd Month Ahead 2.34 | End of the Year (J anuary-December) 43.64 | End of the Next 12 Months 33.21 | End of the Next Year (J anuary-December) 25.61 | End of the Next 24 Months 21.33 | End of the Next 5 Years 11.78 | |
| | 3.04 | | | | | | | | |
| What is your expectation of the US Dollar rate in the i | interhank foreign exchange mar | kat? | | | | End of the Current | | End of the Next | |
| (Turkish Lira-TRY) (Please indicate in four decimals) 32.6190 | | | | | End of the Year 38.7771 | 12 Months 41.7997 | | | |
| | | | | | | 52.0190 | 30.7771 | 41.7957 | |
| | | | | | | | Current Year | Next Year | |
| | | | | | | | (J anuary-December) | (J anuary-Decembe | |
| What is your expectation of the annual current account | nt balance? ((+)S urplus, (-)De | ficit) (\$ Billion) | | | | | -30.5 | -28.7 | |
| | | | | | | | Current Year | Next Year | |
| | | | | | | | (J anuary-December) | - | |
| What is your expectation of the GDP growth rate? ((| +) Increase, (-) Decrease) (% |)) | | | | | 3.3 | 3.7 | |
| | | | | | | | | End of the | |
| | | | | | | | | Current Month | |
| What is your expectation of the Borsa Istanbul (BIST) | Repo and Reverse Repo Mark | et overnight inte | rest rate? (%) | | | | | 51.51 | |
| | | | | | End of the | | | 24-Month | |
| What is your expectation of one week CPDT rate and | tion interact rate? (0/) | | | | Current Month | 3-Month Ahead | 12-Month Ahead | Ahead | |
| What is your expectation of one-week CBRT repo aut | Luon milerest raile? (%) | | | | 50.00 | 50.00 | 37.11 | 23.57 | |

(*) The figures denote the modified means.