

BRIEFING ON 2023-II INFLATION REPORT

Prof. Dr. Şahap Kavcıoğlu Governor

4 MAY 2023

ANKARA



Outline

- Global Developments
- Turkish Economy
- Inflation
- Monetary Policy
- Medium-Term Projections
- Overview

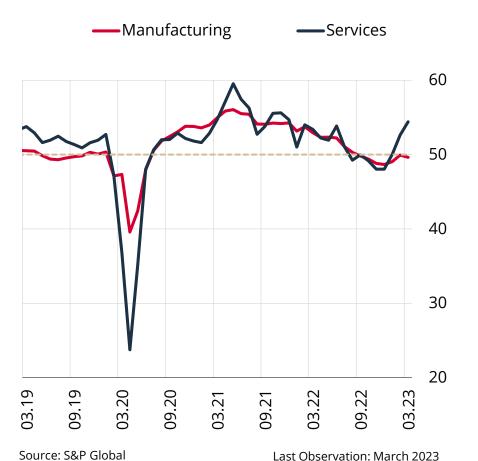


GLOBAL DEVELOPMENTS



Global Growth

Global PMI Indicators*



Growth Forecasts in Advanced and Emerging Economies* (%)

	2022	2023 Forecast		
	Realization	IR 2023-I	IR 2023-II	
Eurozone	3.5	0.0	0.7	
Germany	1.8	-0.5	0.1	
USA	2.1	0.3	1.1	
UK	4.0	-1.0	-0.2	
Italy	3.8	0.0	0.6	
Iraq	8.8	4.5	4.5	
Spain	5.5	0.9	1.4	
France	2.6	0.2	0.5	
Holland	4.5	0.2	1.3	
Israel	6.4	3.1	3.0	
Russia	-2.1	-2.6	-0.9	
UAE	7.2	2.7	4.3	
Romania	4.8	2.5	2.6	
Belgium	3.1	0.0	0.5	
Poland	4.9	0.8	0.6	
Egypt	6.6	3.7	3.7	
Bulgaria	3.4	1.1	1.4	
China	3.0	4.6	5.5	

Source: Consensus Economics

Last Observation: April 2023

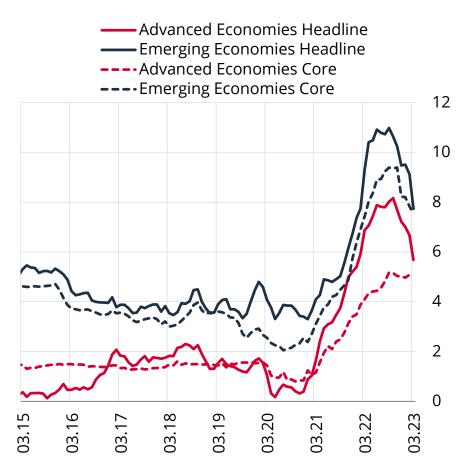


^{*} Dashed line shows the threshold value.

^{*} Countries are listed according to Türkiye's export share. Forecasts shown in red indicate a downward revision, and forecasts shown in green indicate an upward revision compared to the previous reporting period.

Global Inflation

Inflation Rates in Advanced and Emerging Economies* (Annual % Change)



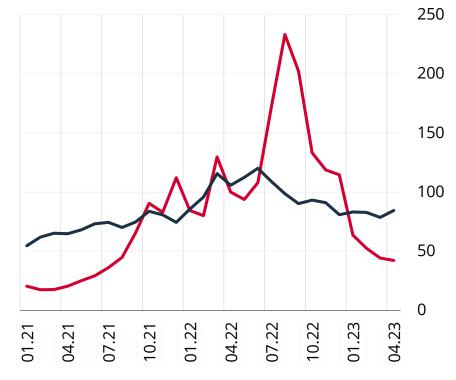
Source: Bloomberg

Last Observation: March 2023

Natural Gas and Oil Prices*

European Natural Gas Prices (EUR)

Brent Oil Prices (USD)



Source: Bloomberg

* European natural gas prices are megawatt/hour and Brent oil prices are per barrel.



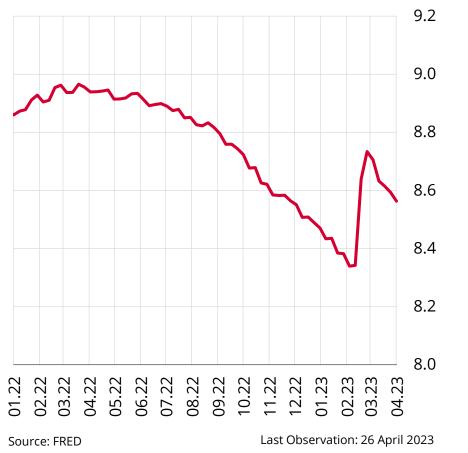
Last Observation: 27 April 2023

^{*} Advanced Economies: USA, Eurozone, South Korea, UK, Israel, Sweden, Switzerland, Japan, Canada and Norway. Emerging Economies: Brazil, Czechia, Indonesia, Philippines, South Africa, Colombia, Hungary, Mexico, Poland, Romania and Thailand.

Steps to **Support Financial** Stability in **Advanced Economies**

Fed's Balance Sheet Size (Trillion USD)

Total Size of Fed's Swap Agreements (Billion USD)







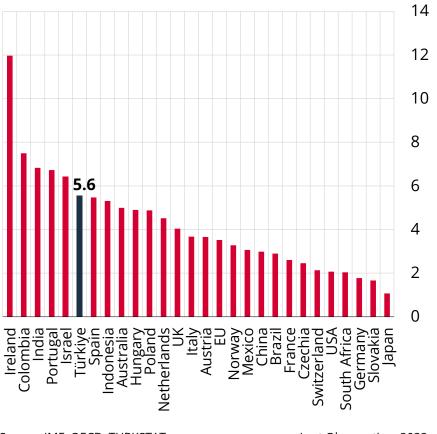
TURKISH ECONOMY



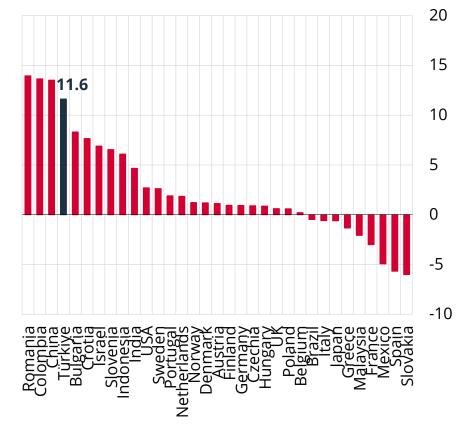
Growth

Growth Rates in 2022 (%)

Change in Labor Productivity* (2022-2019, %)



Source: IMF, OECD, TURKSTAT Last Observation: 2022



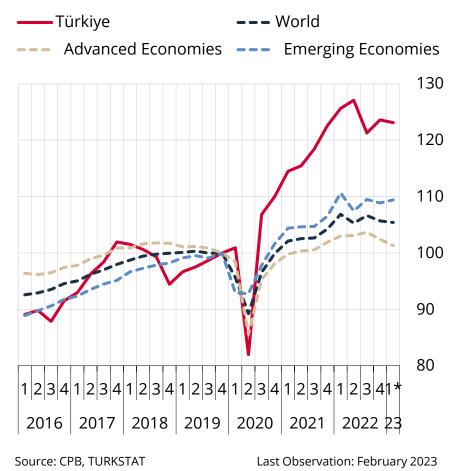
Source: ILOSTAT Last Observation: November 2022



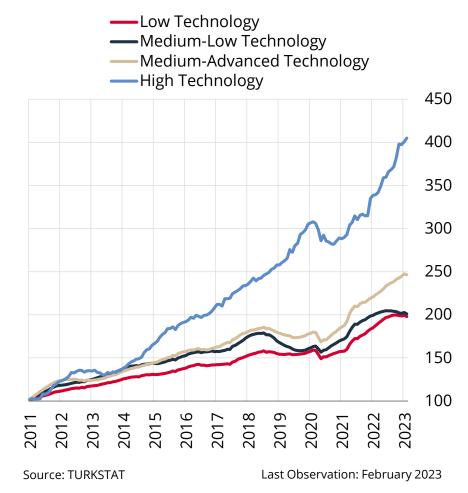
^{*} Labor productivity is measured according to purchasing power parity in USD by ILO model.

Industrial **Production**

Industrial Production (Seasonally Adjusted, 2019Q4=100)



Industrial Production by Technology (Index, 12-Month Moving Average, 2010=100)

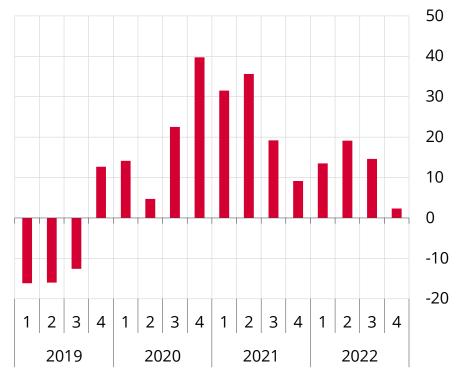


TÜRKİYE CUMHURİYET MERKEZ BANKASI

^{*} January-February average.

Machinery-Equipment Investments and Net Exports

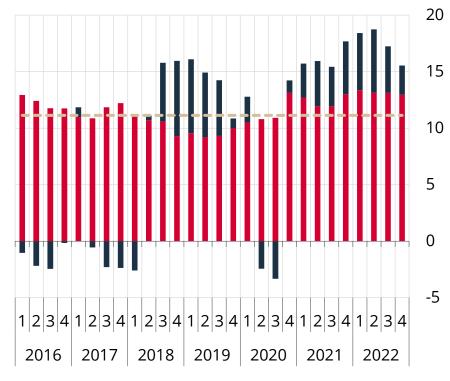
Machinery-Equipment Investments (Annual % Change)



Source: TURKSTAT Last Observation: 2022Q4

Share of Machinery-Equipment Investments and Net Exports in GDP* (%)

■ Machinery-Equipment Investments ■ Net Exports



Source: CBRT, TURKSTAT Last Observation: 2022Q4



^{*} Dashed line shows the average share of machinery-equipment investments and net exports in GDP during 2009Q1-2022Q4.

Economic Activity after the Earthquake

- The effects of the earthquake disaster on the Turkish economy are evaluated comprehensively.
- High-frequency data show that the recovery takes place rapidly both throughout the country and in the disaster zone.
- Although the leading indicators regarding consumption expenditures in the disaster area declined after the earthquake, they recently exceeded their pre-earthquake levels. This indicates a quite strong trend of recovery in the earthquake zone.
- Survey indicators regarding the strength of post-earthquake recovery also give positive signals. While the demand expectations for the next three months are increasing, the production and demand expectations of the disaster zone's centers with high economic weight are increasing.
- Exports from the earthquake zone fell in the initial weeks following the earthquake. However, as of April, it converged to the level of the same period of the previous year. On the back of strong exports from other provinces, total exports bounced back to their pre-earthquake level.



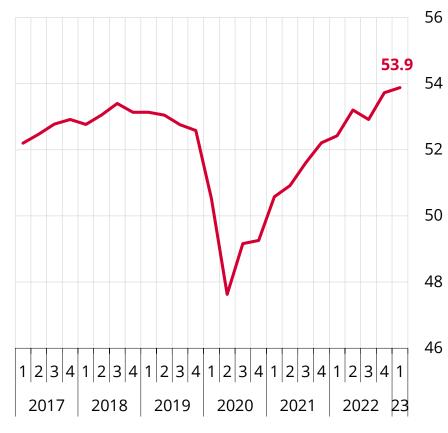
Labor Market

Employment*
(Seasonally Adjusted, Million People)









Source: TURKSTAT

Last Observation: February 2023



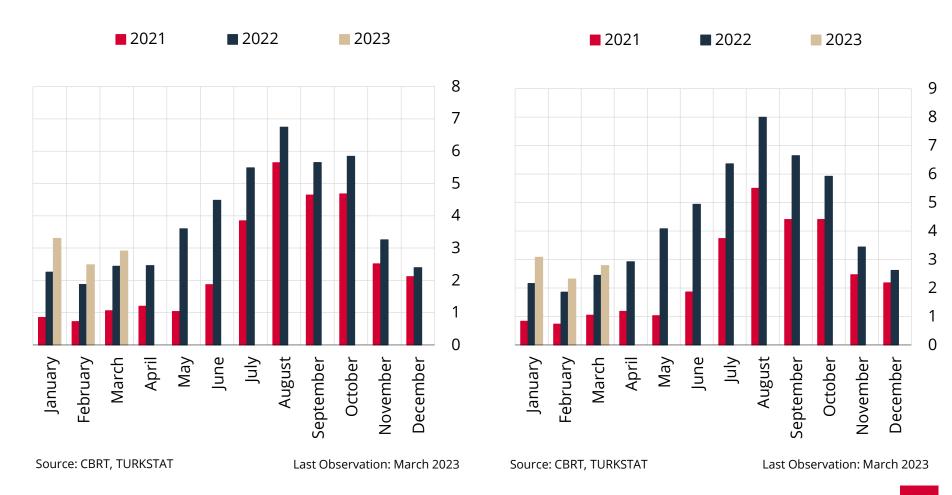
^{*} Average of January-February.

^{*} Average of January-February.

Tourism

Tourism Revenues (Billion USD)

Number of Visitors (Million People)

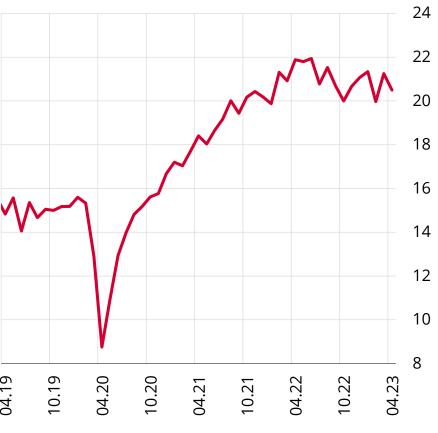




Foreign Trade

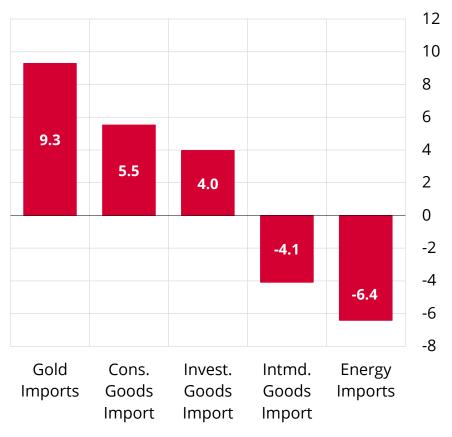
Exports* (Seasonally and Calendar Adjusted, **Billion USD)**

Change in Imports by Sub-Items (Billion USD)



Source: CBRT, Ministry of Trade, TURKSTAT

Last Observation: April 2023



Source: CBRT, Ministry of Trade, TURKSTAT

Last Observation: April 2023



^{*} Provisional data for April.

^{*} Denotes the change between imports in January-April 2023 and imports in January-April 2022. Intermediate goods exclude gold and energy.

Projected Increase in Current Account Surplus Capacity

Expected Contribution of Current Account Surplus Capacity-Boosting Investments and Subsidies in the Medium Term (Billion USD)

2023-2030 Period (Cumulative) Bringing Underground Reserves into the Economy (Black Sea Natural Gas, Increasing Domestic Oil Production, 81 Boron Carbide Plant, Advancing the Exploration and Production of Rare Earth Elements, etc.) Increasing the Domestic Energy Production Capacity 44 (Nuclear Energy, Solar and Wind Energy Investments, etc.) Boosting High-Tech Production Capacity and Investments to **Decrease Imports** 102 (Electric Vehicle and Battery Systems Production, Defense Industry Investments, Import Substitution Investments, etc.) Increase in Tourism Revenues 62



Total

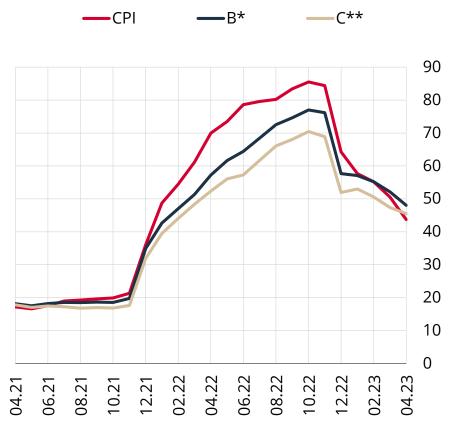
289

INFLATION



Inflation

CPI and Core Indicators (Annual % Change)



Source: CBRT, TURKSTAT

Last Observation: April 2023

* CPI excluding unprocessed food, energy, alcohol-tobacco and gold.

Contributions to Annual Inflation (% Points)

	Contributions to Annual Inflation	Shares of Contributions in Annual Inflation
Groups Sensitive to Exogenous Shocks		
(I) Food-Alcohol-Tobacco	15.8	36.1
(II) Energy	3.2	7.4
(III) Core Goods and Gold	10.1	23.0
1+11+111	29.1	66.5
(IV) Services	14.6	33.5
Total (I+II+III+IV)	43.7	100

Source: CBRT, TURKSTAT

Last Observation: April 2023

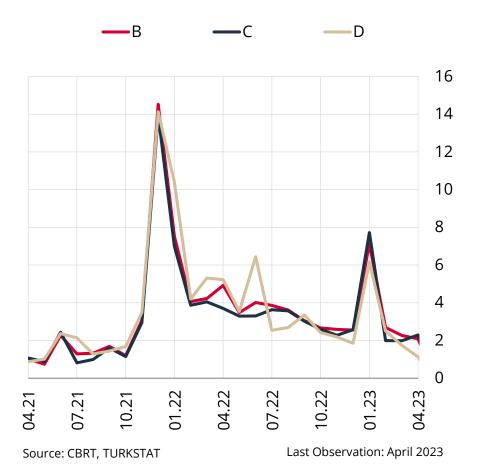


^{**} CPI excluding unprocessed food, non-alcoholic beverages, energy, alcohol-tobacco and gold.

Underlying Inflation Trend

Core Indicators* (Seasonally Adjusted, Monthly % Change)

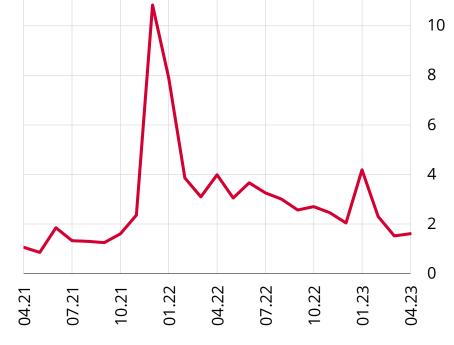
Median Inflation* (Seasonally Adjusted, Monthly % Change)



* B Index: CPI excluding unprocessed food, energy, alcohol-tobacco and gold. C Index: CPI excluding food and non-alcoholic beverages, energy, alcohol-tobacco and gold. D Index: CPI excluding unprocessed food, alcoholic beverages and tobacco products.

* Median monthly inflation of seasonally adjusted 5-digit sub-price

indices.



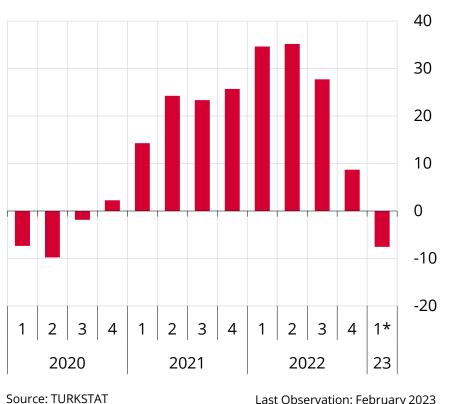
12

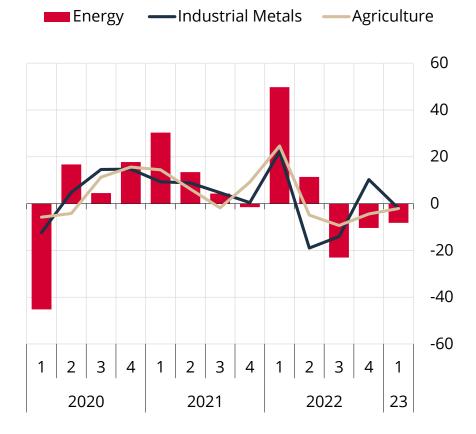
TÜRKİYE CUMHURİYET MERKEZ BANKASI

Import Costs

Import Unit Value Index (Annual % Change)

Commodity Price Indices (Quarterly % Change)





Last Observation: February 2023

Source: Goldman Sachs

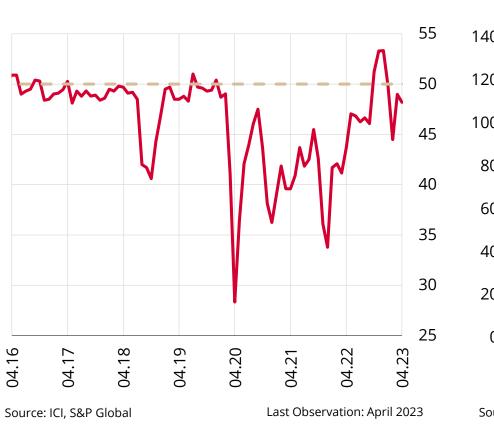
Last Observation: March 2023

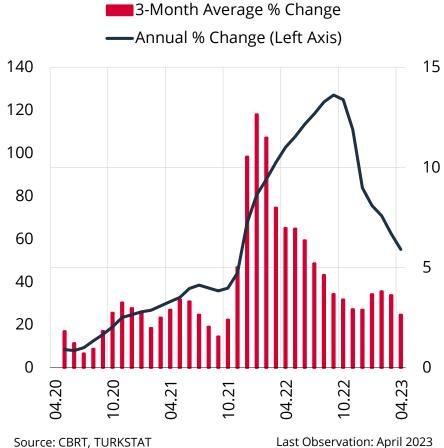


Supply Constraints

PMI Suppliers' Delivery Times* (Seasonally Adjusted)

Manufacturing Prices Excluding Petroleum and Base Metals (%)







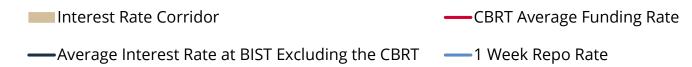
^{*} A lower value indicates longer delivery times. The dashed line shows the threshold value.

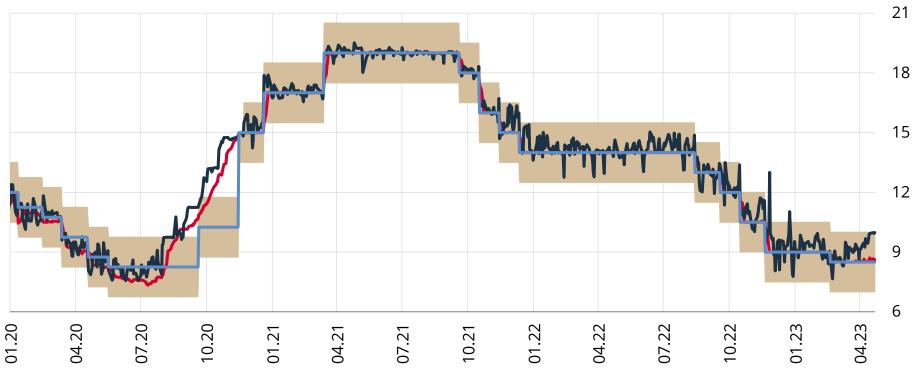
MONETARY POLICY



Interest Rates

CBRT Rates and Short-Term Interest Rate (%)



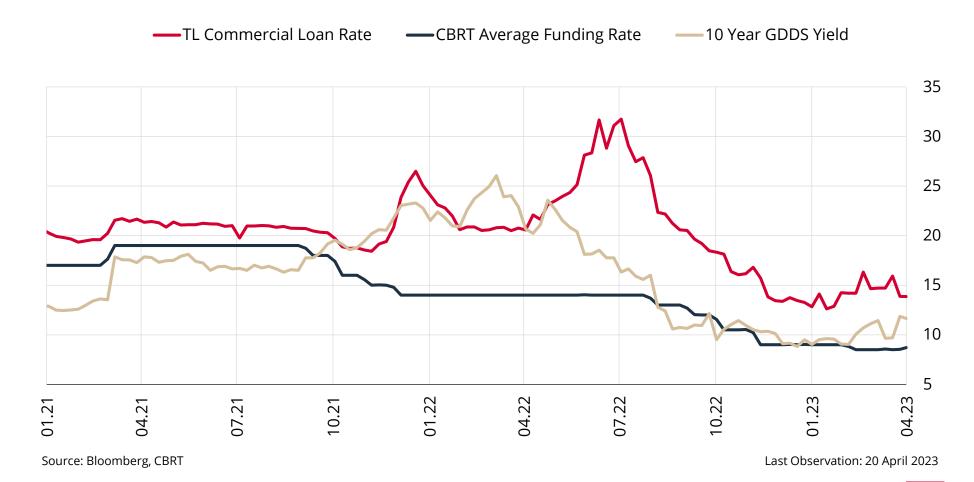


Source: BIST, CBRT Last Observation: 27 April 2023



Effectiveness of the Monetary Transmission

TL Commercial Loan Rates and GDDS Yield (%)





Credit Developments

Commercial Loans (Net Utilization, Billion TL)

	January	February	March	April*	January- March	January- April*	January- December
TL Firm (2023)	151	160	266	219	577	796	
TL Firm (2022)	53	108	177	161	338	499	1726
TL Firm (2021)	-10	18	31	4	39	43	316
- Large Firm (2023)	61	64	95	32	220	252	
- Large Firm (2022)	43	84	66	74	193	267	839
- Large Firm (2021)	-6	10	20	4	24	28	188
- SMEs (2023)	91	95	172	151	358	509	
- SMEs (2022)	10	25	111	87	146	233	887
- SMEs (2021)	-4	8	11	0	15	15	127

Source: CBRT

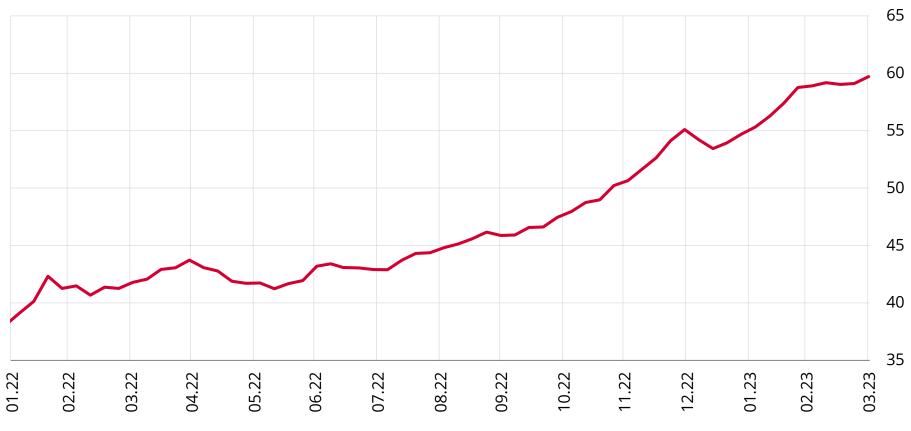


Last Observation: 27 April 2023

^{*} As of 27 April 2023.

Liraization of Deposits

TL Deposit Ratio* (%)



Source: BRSA, CBRT Last Observation: 31 March 2023



^{*} FX deposits of non-residents are not included in the calculation of TL deposit ratio. In addition, deposits in official institutions, institutions within the scope of the Public Treasurer's regulation, domestic banks, CBRT, Treasury and banks established by international agreement in Türkiye are excluded.

MEDIUM-TERM PROJECTIONS



Revisions in Main Assumptions

		IR 2023-I	IR 2023-II
Export-Weighted Global Production	2023	1.3	1.6
Index (Average Annual % Change)	2024	2.5	2.4
Oil Prices	2023	80.8	78.1
(USD, Annual Average)	2024	77.3	73.6
Import Prices	2023	-8.5	-9.8
(USD, Average Annual % Change)	2024	2.3	0.4
Food Prices	2023	22.0	27.9
(Year-End % Change)	2024	11.5	11.5



Inflation Forecasts

Inflation Forecasts* (%)

Accordingly, inflation is expected to be

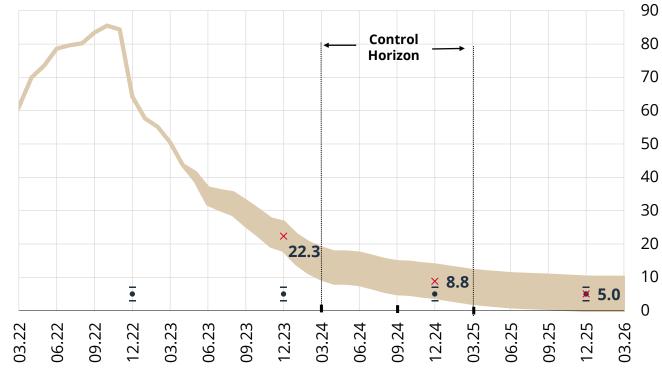
- Between 18.1% and 26.5% with a midpoint of 22.3% at end-2023
- Between 4.0% and 13.6% with a midpoint of 8.8% at end-2024 with 70% probability.



• Inflation Targets

- Uncertainty Band

× Year-end Inflation Forecast (Mid-point)



Source: CBRT, TURKSTAT



^{*} Shaded region denotes the 70 percent confidence interval for the forecast.

Revisions in Inflation Forecast

Revisions in Year-End-Inflation Forecasts for 2023 and Sources of Revisions

IR 2023-I Forecast (%)	22.3
IR 2023-II Forecast (%)	22.3
Forecast Revision as Compared to IR 2023-I Period	0.0
Sources of Forecast Revisions (% Point)	
Import Prices	-2.3
Output Gap	0.2
Food Prices	1.5
Forecast Deviation and Underlying Trend of Inflation	0.6



OVERVIEW



Overview

- The Liraization Strategy, our monetary policy framework which we have built with complementary tools and a sustainability perspective, increases the Turkish economy's resilience and capability to realize its potential.
- Over the past two years, while the effects of the pandemic have not yet completely disappeared, our robust policy framework has enabled our economy to strengthen further despite negative shocks caused by the war and high global inflation.
- Our effective policies also contribute to rapid healing of the wounds during the great earthquake disaster.
- In the upcoming period, we will continue to decisively implement the Liraization Strategy developed with a sustainable and permanent price stability perspective.
- We will develop our framework to improve investments, employment, production and exports, while minimizing the demand-side effects of financial sources that hinder these objectives.
- By creating the financial conditions that will increase the supply capacity, we will furnish our current account balance with a structure compatible with permanent price stability.



Overview

- Our policies have the power to reduce inflation. Despite the geography we live in where global shocks are more severely felt, the fact that our inflation is falling simultaneously with a high economic performance is the biggest indicator of this power.
- We constantly monitor the developments in the Turkish and the world economy through our up-to-date and extensive data set, and we rigorously evaluate these developments.
- We are all witnessing our country's dynamism and resilience as well as the strength of real and banking sector indicators. In this way, we quickly heal the wounds caused by the earthquake disaster.
- For the period ahead, we anticipate that the disinflation process will continue while at the same time our production and current account surplus capacity will improve, financial sources will be used in the most efficient way, and the revival activities for the disaster zone will continue successfully.
- With the tools offered by the policies that we have developed, we will continue to eliminate the factors that could hinder the realization of this projection as well as to decisively maintain the disinflation process.





BRIEFING ON 2023-II INFLATION REPORT

Prof. Dr. Şahap Kavcıoğlu Governor

4 MAY 2023

ANKARA

